# University of Florida Police Department

Chief Linda J. Stump





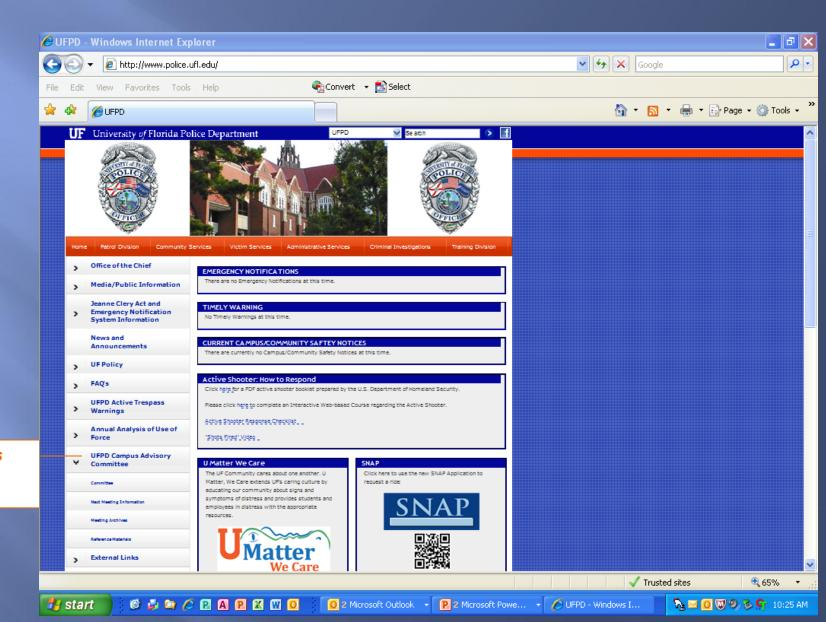




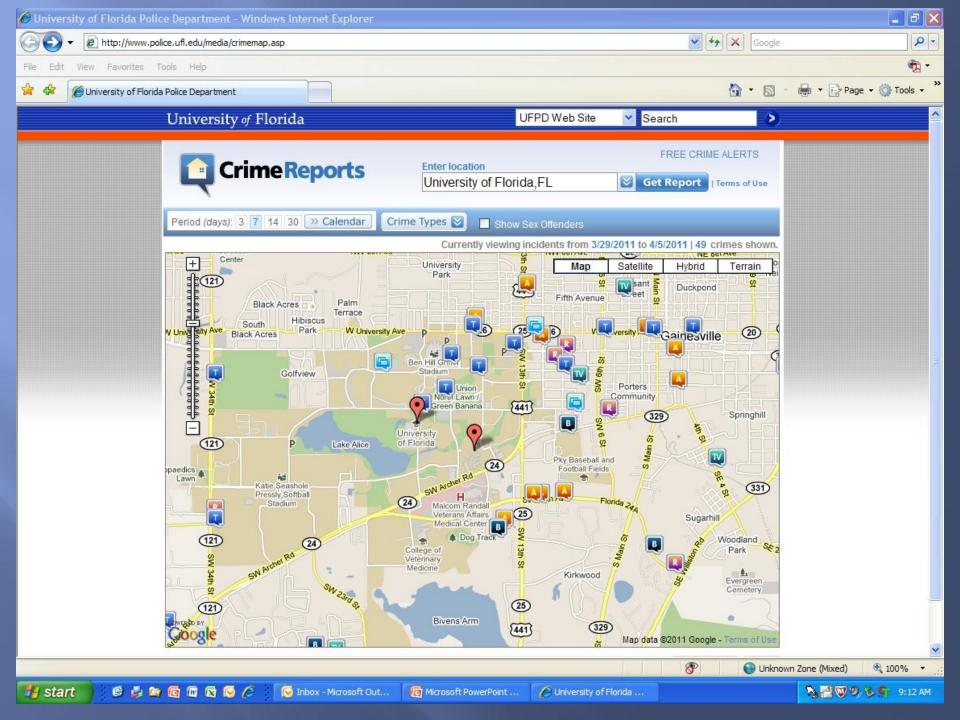
# UFPD Use of Force Review 2013

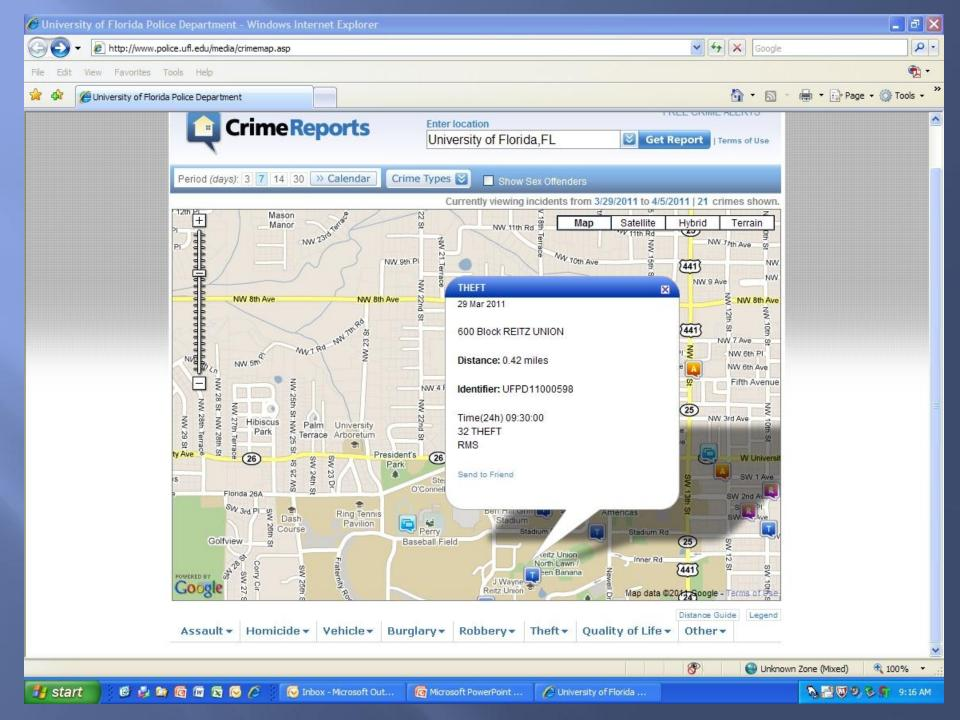
## This Presentation Will Provide

- A brief overview of Police Department operations and use of force training.
- An overview of use of force incidents for 2013.
- A comparison of use of force statistics with local law enforcement agencies.



"UFPD Campus Advisory Committee"





### **UFPD**

Major Divisions: Criminal Investigations Division

Community Services Division

Training Division

Patrol Division

2011	<u>2012</u>	<u>2013</u>	
40,290	45,155	34,066	Calls for service
2650	2896	2460	Reports generated
609	559	481	Arrests*
121,523	135,563	121,438	SNAP Escorts
229**	332	437	RAD (Rape Aggression Defense Training)

<sup>\*</sup>decreased due to the decriminalization of the Open Container law; it is now a Civil infraction

<sup>\*\*</sup>switched from three 4-hour sessions to four 3-hour sessions per class, leading to fewer classes

# Mandated Use of Force Training for ALL UFPD Officers

• Police Academy Training > 180 hours

UFPD Training for New Hires
 20 hours

• UFPD Annual In-Service Training > 20 hours

# Review/Enhancement of Protocol for Event Management

#### **UFPD**





Arrest for disruption

**Escort** out

Remind Event leader of opportunities to end event

Request leave

Give warning

Request compliance with event rules

#### **UF** Administration

(Office of the Dean of Students, Moderator)





Request Law Enforcement intervention

End presentation

Give warning

Request compliance

### **Ushers/Supervisors**

(students, event staff)





Request compliance with established rules

Remind/warn of rules



# **UFPD** Taser Incidents Synopsis

\* All deployments regardless if other types of force were also used

	TOTAL			TOTAL		TOTAL	
METHOD	2001-2011	2012		2013		2001-2013	%
UF Students							
Drive Stun	5	0		0		5	55.56%
Darts Fired	4	0		0		4	44.44%
	FACTOR	S DOCUME	NTED FOR	TASER INC	IDENT		
Active Resistance	7	0		0		7	77.78%
Fighting	3	0		0		3	33.33%
Suicidal	2	0		0		2	22.22%
Drugs	0	0		0		0	0.00%
Alcohol	3	0		0		3	33.33%
Weapon	4	0		0		4	44.44%
Excited Delirium	0	0		0		0	0.00%
Injuries	0	0		0		0	0.00%
		No	n-Students				
Drive Stun	11	1		0		12	54.55%
Darts Fired	8	1		1		10	45.45%
	FACTOR	S DOCUME	NTED FOR	TASER INC	IDENT		
Active Resistance	16	0		0		16	72.73%
Fighting	9	1		1		11	50.00%
Suicidal	0	0		0		0	0.00%
Drugs	5	0		0		5	22.73%
Alcohol	7	0		0		7	31.82%
Weapon	1	1		0		2	9.09%
Excited Delerium	1	0		0		1	4.55%
Injuries	0	0		0		0	0.00%

## Comparison of Use of Force Statistics Between Local Law Enforcement Agencies

	2012			2013			
	UFPD	GPD	ACSO	UFPD	GPD	ACSO	
CALLS FOR SERVICE	45,155	135,774	100,482	34,066	125,371	97,022	
Factor over UFPD		3.0	2.2		3.7	2.8	
USE OF FORCE INCIDENTS	5	106	72	2	85	122	
Factor over UFPD		21.2	14.4		42.50	61.00	
	THE RESERVE						
Firearm	0	2	1	0	0	2	
Taser	2	45	50	1	36	76	
Baton	0	4	0	0	2	0	
OC Spray	1	2	0	0	0	0	
Hard Empty Hand	2	42	17	1	29	33	
K-9	0	11	4	NA	18	11	

For compatibility purposes these figures do not include the drawing of a firearm, use of Hobble restraints, or any use of force against an animal.

# Uniform Crime Reporting Comparison between local agencies

UCR Comparison	2012		2013			
	UFPD	GPD	ACSO	UFPD	GPD	ACSO
Violent Crime	18	846	583	10	806	534
Non-Violent Crime	507	5203	2403	404	4986	2046
Total Part 1 Crimes	525	6049	2986	414	5792	2580

Violent Crime Includes: Murder, Rape, Robbery, and Aggravated Assault/Stalking

Non-Violent Crime Includes: Burglary, Larceny, and Motor Vehicle Theft

### **UFPD** Use of Force Review

Every use of force incident is thoroughly reviewed to determine if it was:

- In compliance with state law.
- In compliance with UFPD directives.
- Reasonable and necessary.

### Use of Force Analysis 2011-2013

(Highest level of force deployed)	2011	2012	2013
TOTAL REVIEWS	10	12	8
Firearm discharged	0	0	0
Firearm displayed	5	4	5
Taser deployed	1	2	1
OC deployed	1	1	0
Baton strike	0	0	0
Hard hand control	1	2	1
Rip Hobble applied	2	2	1
Less Lethal Impact	0	0	0
Suspect injured	0	1	0

# Use of Force Incident Factors Comparison of 2012 and 2013

INCIDENT FACTORS	2012 (12)	2013 (8)
<b>UF Student</b>	2	0
Calls for Service	9	5
<b>Proactive Response</b>	2	0
Traffic Stop	1	3
Stolen Vehicle	1	0
<b>Burglary Response</b>	0	0
Fighting	2	3
Drugs/Alcohol	5	3
<b>Excited Delirium</b>	0	0
Weapons	3	0

## 2013 UF Alerts Summary

http://ufalert.ufl.edu/uf-alert-statistics/

Incident	Number of Messages	Date Issued
Burglary – College Manor	2	01/11
Robbery – NW 1 <sup>st</sup> Avenue	4	01/22
Timely Warning – Continuums	1	02/17
Timely Warning – SW 10 <sup>th</sup> Street	1	04/15
Robberies – SW 8 <sup>th</sup> Avenue	5	05/17
Home Invasion – W University Avenue	4	06/15
Plane Crash – Flavet Field	1	10/05
Robbery – NW 15 <sup>th</sup> Street	2	10/25
Timely Warning – NW 10 <sup>th</sup> Street	1	11/18
UF Alert Test	1	11/19
Armed Robbery – SW 11 <sup>th</sup> Lane	3	12/05
Armed Disturbance – Town Parke Apartments	2	12/06
Burglary – SW 10 <sup>th</sup> Street	5	12/11
Armed Disturbance – Frederick Gardens	3	12/15
	Total = 35	

### UF CSA Program

- The Department of Education (DOE) established the position of the Campus Security Authority (CSA) in accordance with requirements outlined in the *Jeanne Clery Disclosure of Campus Security Policy and Campus Crime Statistics Act*.
- •A faculty member may be designated as a UF CSA based on his/her role as a organization advisor.
- •All UF CSAs are reminded of their roles/responsibilities, as well as training requirements on a bi-annual basis during the Spring and Fall semesters. These reminders are sent via email correspondence directly to each CSA.
- •The bi-annual training consists of viewing the UF CSA training video that is found on-line at <a href="http://www.police.ufl.edu/csa-training-video/">http://www.police.ufl.edu/csa-training-video/</a>.
- •The UF CSA Coordinator ensures all reports received are reviewed to decide if a UF Alert (Emergency Notification or Timely Warning) is required.
- •The UF CSA Coordinator also ensures the incident is noted on the University of Florida's Annual Security and Fire Safety Report (ASFSR) which is submitted to the DOE and made available to the university community by 1 October.